

## Technical Bulletin

Bulletin Number:	470	Revision Number:	R-00
Release Date:		Revision Date:	

**SUBJECT:** DUAL DOOR ROLLER

**MODELS AFFECTED:** All Williston Built Dixie-Narco Venders

**SERIAL BREAK:** 0001-6000CO and Higher.

**REASON:** To provide a service kit that keeps the main door on the door roller when the main door is

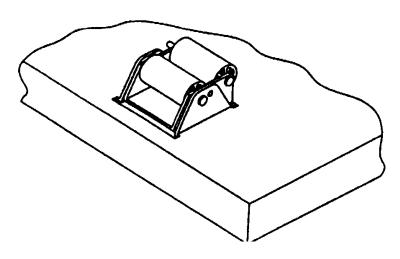
pushed in too far.

**ORDER:** 491,012,800.04 Dual Roller Kit

Kit Contents:

1 - 491,010,510.03 Dual roller bracket

2 - 900,900,900.01 Retainer 2 - 900,502,190.01 Roller Pin 1 - 901,806,200.11 Roller



**Dual Door Roller Kit Installed** 

## To install:

- 1. Open main door.
- 2. Remove Existing door roller.
- 3. Dual door roller kit should be partially assembled.
- 4. Place dual door roller kit assembly in position between existing flanges as shown in figures 1 and 2.
- 5. Position roller in place.
- 6. Install roller pin through holes in flange and dual roller bracket.
- 7. Secure pin with retainer.

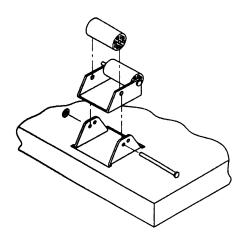


Figure 1

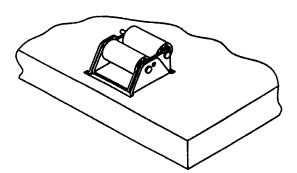


Figure 2